BPA(S)

- Product Information
 The BPA cable entry plates are designed for connectorised and of course for
- non-connectorised cables.

 They can be used instead of standard cable glands, when the space on the enclosure is
- limited and also as an economical solution.


 The grommets are pyramidal and their outer surface shapes are conical.

 This conicity ensures high strain relief values, when they are compressed into their conical seats.
- There is no side or back operation.

- 111010 13 110 310	ac of back operation.					
Technical De	etails .					
	Frames, Plates and Inserts	PA Glass Fibre Reinforce	ed .			
	Clamping Seals	CR (Chloroprene)				
Material	Main Frame Seal	Polyurethane				
	Screws, Locknut	Steel				
	Washers (Screws)	NBR	NBR			
		Type 12,13				
Ingress Prote	ction Level	Type 4X				
		IP66				
Flammability	Rate	HB According to UL94				
Operating Temperature		-40 °C to +80 °C				
		 4 Ways (2 small + 2 large seals) 				
Variants and	Calmping Ranges	7 Ways (6 small + 1 large seals)				
		10 Ways (10 small seals)				
Enclosure Cut Out		112x46 mm				
Fixation Screws		M4x0,7x20 mm Fitted with M3 Allen Head				
Overall Dime	ensions	156,5x75,5x27,2 mm				
Approvals						
C	Certification Body	Certificate Number	Standard			
C	FL [®] US	E467237	UL 508A CSA C22.2 NO. 14-18			
TYPE 4x			UL 50E			



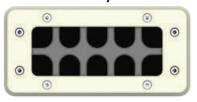
4 Ways




7 Ways



10 Ways






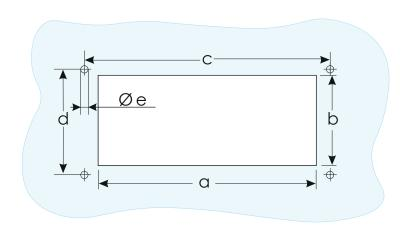
OVER ALL DIM	OVER ALL DIMENSIONS							
	No. Of Cable Entries		Frame			Part Number		Minimum
Plate Type		Seal Quantity				RAL 7035	RAL 9005	Order
			Width A	Height B	Depth C	light grey	black	Quantity
BPA-S-04	4 (2B+2A)	2A	156,5	75,5	27,5	BPA-S-04-1	BPA-S-04-2	-
		2B						-
								-
BPA-S-07	7 (1B+6A)	6A	156,5	75,5	27,5	BPA-S-07-1	BPA-S-07-2	-
		1B						-
		.5						-
BPA-S-10	10 (0B+10A)	10A	156,5	75,5	27,5	BPA-S-10-1	BPA-S-10-2	-
								-
		-					-	

Each of the parts can be ordered separately.

BPA(S)

Out and Carel	SEAL DIMENSIONS					
Onion Seal Code	Seal Size	Related Onion Seal	Central Ø After Peeling	Cable Clamping Range Ø mm		
		O1-Ø4/Ø5	1,0	3.5 to 5.5		
BPA-S-0009C	A1	O2-Ø6/Ø7	2,0	5.5 to 7.5		
		O3-Ø8/Ø9	3,0	7.5 to 9.5		
		O1-Ø10/Ø11	1,0	9.5 to 11.5		
BPA-S-0010C	A2	O2-Ø12/Ø13	2,0	11.5 to 13.5		
		O3-Ø14/Ø15	3,0	13.5 to 15.5		
	В1	O1-Ø16/Ø17	1,0	15.5 to 17.5		
BPA-S-0011C		O2-Ø18/Ø19	2,0	17.5 to 19.5		
		O3-Ø20/21	3,0	19.5 to 21.5		
	C B2	O1-Ø22/23	1,0	21.5 to 23.5		
BPA-S-0012C		O2-Ø24/25	2,0	23.5 to 25.5		
DFA-3-0012C		O3-Ø26/27	3,0	25.5 to 27.5		
		O4-Ø28/29	4,0	27.5 to 29.5		





CUT-OUT DIMENSIONS						
Plate Type	a mm	b mm	c mm	d mm	e mm	
BPA-S-04	112,0	46,0	130,0	32,0	5,0	
BPA-S-07	112,0	46,0	130,0	32,0	5,0	
BPA-S-10	112,0	46,0	130,0	32,0	5,0	